MOBILE DATALOGGERS

Battery operated recorders



- Built-in battery operated GSM modem
- Text message alerts
- Data collecting to Comet database software and Comet cloud










Battery operated GSM modem Mobile Dataloggers





Measurement and monitoring

- Temperature
- Humidity
- Dew point
- Two-state inputs
- Counter

Mobile Data loggers measure physical quantities such as temperature, dew point, humidity and monitor also two-state signals or count pulses. The measuring interval can be set up from 1s to 24h. The measured value is shown on LCD display as well as MIN / MAX value.

Alarm indication

- Exceeding of alarm limits on the channel
- Device failure
- Battery condition
- Memory occupancy
- External power failure

For each measurement channel can be set upper and lower limits. In case the limits are exceeded these alarm is indicated on the display, visually by LED or acoustically. Built-in GSM modem allows to send alarm via SMS as text message. Users can be also informed about device failure, battery and memory state or external power failure. The device also supports Latched alarms - every alarm occurring in the device remains active until some operator's action, irrespective of the measurement values (until the time of manual cancel).

Record

- Non-cyclic record mode
- Cyclic record mode (FIFO)
- Recording continuously
- Recording at the alarm time

Recording can be performed continuously or at the alarm time only. Measured data can be stored in memory at intervals from 1s to 24h. Logging mode can be adjusted as non-cyclic, when logging stops after filling the memory or cyclic, when the oldest recorded values are overwritten by new ones after memory is full (first in first out). Up to 500 000 values can be stored in memory.

Data transmitting via GSM

Alarm indication via SMS as texts
Keep alive texts
Data collecting to Comet cloud

and software via GSM

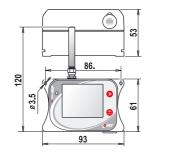
and software via GSM

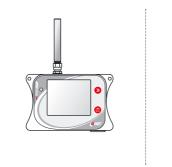
Built-in battery operated GSM modem allows alarm indication and data transmitting. Data can be sent in the shortest interval of 5min to Comet database software or Comet cloud thru data network. For saving battery live there is a function of data buffering to keep GSM modem in the sleeping mode for longer time. Users can also set up keep alive texts which periodically inform of current state.

Measured values		Temperature		Temperature, relative humidity		Temperature, two-state inputs	Two-state inputs, counters	
DATALOGGER MODELS		U0110M	U0141M	U3120M	U3121M	U0843M	U7844M	
temperature	range	-20 to +60°C	-90 to +260°C	-20 to +60°C	according to probe	-90 to +260°C	-	
	accuracy	±0,4°C	±0,2°C	±0,4°C	according to probe	±0,2°C	-	
relative humidity	range	-		0 to 100 % RH	according to probe	-	-	
	accuracy (from 5-95% at 23°C)	-		±1,8 %RH**	according to probe	-	-	
dew point			-	-60 to +60 °C	according to probe			
two-state inputs (counter)						2	4*	
powering	battery	Li-ion accumulator SONY 2x 2600mAh						
	charger current, USB	maximum battery charging current is limited to 2.25 A, via USB 500mA						
typical battery life		> 6 months to several years, according to the device setting and number of messages sent						
IP protection class		IP67				IP20		



supported







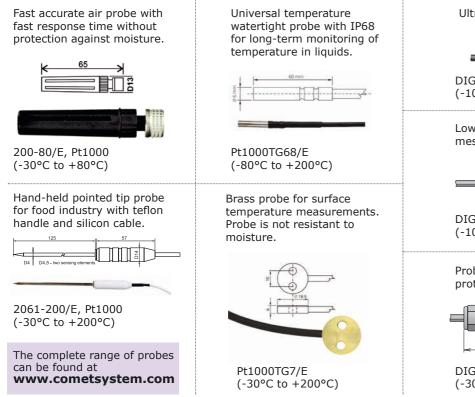






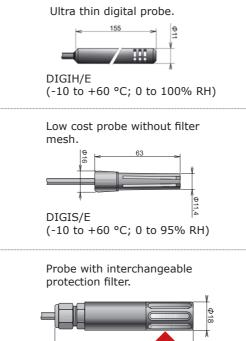
External temperature probes


Temperature probes on the cable are designed to measure the temperature in specific applications. Probes are supplied in lengths of 1, 2, 5 and 10 meters. Probes are manufactured in accuracy of class A, unless stated otherwise.



External temperature /humidity probes

The probe is interchangeable with calibration certificate. The probe line wire must not exceed 30 m.





DIGIL/E (-30 to +105 °C; 0 to 100% RH)

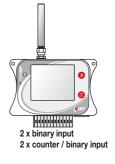
Sensor covers for external probes



F5200B - sensor cover with filter from stainless steel mesh, suitable for moderately dusty environment. Filtering ability 0.025 mm.

* two of them can be used as a counter ** sensor accuracy at 23°C in the range of 0 to 90 %RH (hysteresis ±1 %RH, non-linearity ±1 %RH)





Improved protection





Analytic and configuration software **COMET Vision 2.0**

CH2 RH

CH3 DewPoin

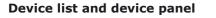
COVET Views 2.1.0501/04/22 (08 JAH variane 16.0)			- 0 ×
Home	Device home		1120 A.
a Devices	Functions	State	
Datagger (312 14)	Punctions Devicad day from device Deviced day from device Device of day after the device Device on flop and/on. Device of the device parameters settings. Device on flop and/on. Device of the device. Device of the device of the device. Device of the device from the device. Device of the device from the device. Device of the device parameters. Device of the device of the device parameters. Device of the device parameters. Devic	Consent Consent Status Consentra Deck and and Anal Anal Anal Premer: Record Deck and Anal Anal Premer: Record Deck and Anal Premer: Name of the Anal Anal Anal Anal Anal Anal Anal Anal	Connected Gharries; 192,963,61114 (#220) Connected (#4,963,60) (#4,963,62) (#4,963,62) (#4,963,62) (#4,963,62) (#4,963,62) (#4,963,62) (#4,963,62) (#4,963,62) (#4,963,62) (#4,963,62) (#4,963,62) (#4,963,62) (#4,963,62) (#4,963,62) (#4,963,62) (#4,963,62) (#4,963,62) (#4,963,62) (#4,963,62) (#4,963,62) (#4,963,62) (#4,963,62) (#4,963,62) (#4,963,62) (#4,963,62) (#4,963,62) (#4,963,62) (#4,963,62) (#4,963,62) (#4,963,62) (#4,963,62) (#4,963,62) (#4,963,62) (#4,963,62) (#4,963,62) (#4,963,62) (#4,963,62) (#4,963,62) (#4,963,62) (#4,963,62) (#4,963,62) (#4,963,62) (#4,963,62) (#4,963,62) (#4,963,62) (#4,963,62) (#4,963,62) (#4,963,62) (#4,963,62) (#4,963,62) (#4,963,62) (#4,963,62) (#4,963,62) (#4,963,62) (#4,963,62) (#4,963,62) (#4,963,62) (#4,963,62) (#4,963,62) (#4,963,62) (#4,963,62) (#4,963,62) (#4,963,62) (#4,963,62) (#4,963,62) (#4,963,62) (#4,963,62) (#4,963,62) (#4,963,62) (#4,963,62) (#4,963,62) (#4,963,62) (#4,963,62) (#4,963,62) (#4,963,62) (#4,963,62) (#4,963,62) (#4,963,62) (#4,963,62) (#4,963,62) (#4,963,62) (#4,963,62) (#4,963,62) (#4,963,62) (#4,963,62) (#4,963,62) (#4,963,62) (#4,963,62) (#4,963,62) (#4,963,62) (#4,963,62) (#4,963,62) (#4,963,62) (#4,963,62) (#4,963,62) (#4,963,62) (#4,963,62) (#4,963,62) (#4,963,62) (#4,963,62) (#4,963,62) (#4,963,62) (#4,963,62) (#4,963,62) (#4,963,62) (#4,963,62) (#4,963,62) (#4,963,62) (#4,963,62) (#4,963,62) (#4,963,62) (#4,963,62) (#4,963,62) (#4,963,62) (#4,963,62) (#4,963,62) (#4,963,62) (#4,963,62) (#4,963,62) (#4,963,62) (#4,963,62) (#4,963,62) (#4,963,62) (#4,963,62) (#4,963,62) (#4,963,62) (#4,963,62) (#4,963,62) (#4,963,62) (#4,963,62) (#4,963,62) (#4,963,62) (#4,963,62) (#4,963,62) (#4,963,62) (#4,963,62) (#4,963,62) (#4,963,62) (#4,963,62) (#4,963,62) (#4,963,62) (#4,963,62) (#4,963,62) (#4,963,62) (#4,963,62) (#4,963,62) (#4,963,62) (#4,963,62) (#4,963,62) (#4,963,62) (#4,963,62) (#4,963,62) (#
inouroritation on			8 123 123


Data analysis

The recorded data can be transferred to a PC via USB cable or via GSM network for further analysis. Obtained values can be displayed in the form of a table or graph, data and reports can be printed or exported for further processing of spread sheet software. Comet Vision software 2.0 allows setting of device and simple data analysis. Comet database software allows collecting data from unlimited numbers of Comet devices and displaying measuring channels from unlimited number of devices on one screen. Comet cloud supports easy online access to measured data.

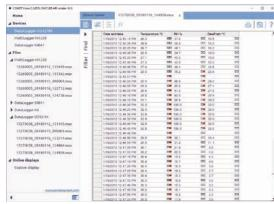
Online display

100 III = 3 0





Recorded data



Graphs by channels

- download
- analyse
- present data
- print out reports





18.3 %

3.8 °C

SW







COMET SYSTEM, s.r.o. Bezrucova 2901 756 61 Roznov pod Radhostem CZECH REPUBLIC Tel: +420-571653990 Fax: +420-571653993 E-mail: info@cometsystem.com www.cometsystem.com